2014-15 School Quality Snapshot / HS

http://schools.nvc.gov/

Brooklyn Academy for Excellence (99K999)



Framework for Great Schools

Research shows that schools strong in the six areas are far more likely to improve student learning.



School Overview

Our school is designed to encourage and foster the achievement of students in math, science, and technology. Our challenging curriculum uses interdisciplinary, inquiry-based models of learning that actively engage all students in their academic classes. Through our partners, students can participate in a range of internships. Our partners also connect our students with role models and mentors who inspire them. Additionally, our afterschool programs provide unique opportunities for students to explore their interests in fields involving math and science. Our graduates posses the skills needed to be successful in future careers and college and to make choices that positively impact their lives.

General Information

Principal: John Doe

Grades served: 06.07.08.09.10.11.12.SE

Enrollment: 470 Average SAT: Shared Space: Yes

Admissions methods: Limited Unscreened

Student Demographics

Asian: 4% | Black: 74% | Hispanic: 15% | White: 5%

English Language Learners: 2% Student with Special Needs: 15%

Staff Experience

Years of principal experience at this school: 4.2

% of teachers with 3 or more years of experience: 62%

Attendance

Student Attendance: 91% | Students Chronically Absent: 29%

Teacher Attendance: 97%



65 Court Street

Brooklyn, NY 11201

555-123-4567

Co-Ed: N/A

Arts Classes

Visual Art, Art History

Activities, Sports, and Arts

77% of students feel that this school offers a wide enough variety of programs, classes, and activities to keep them interested in school

Extracurricular Activities

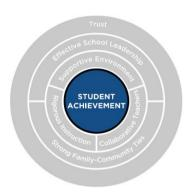
Digital Design, ROOT STEM Gardening Summer Internship, LEGO League, Green Team, Future Cities Competition, Music Ensemble, College/Career Development Workshops & Seminars, TASC ExpandED - Lifeguarding & CPR/AED First Aid Certification; Student Government, Robotics, Web Wiz, Art Explorers, and more...

PSAL Sports

Boys: Basketball

Girls: Basketball, Volleyball

Brooklyn Academy for Excellence (99K999)



¹ College or career preparatory courses and exams (number of students successfully completing out of 68 seniors):

College Credit Course (42)

A.P. English Literature

KFY:

Excellent

Good

Fair

Poor

Student Achievement This section presents information on the progress towards graduation, graduation rates, college and career readiness, and postsecondary options pursued by students at this school.

Progress Toward Graduation

Credits

92%

earned enough credits in 9th grade to be on track for graduation

City: 83% Borough: 83%

Comparison Group*: 80%

83%

earned enough credits in 10th grade to be on track for graduation

City: 78% Borough: 78%

Comparison Group*: 78%

Regents

(1)

How well does this school help students improve from their incoming proficiency levels and pass Regents exams?

English Science



Mathematics





Graduation

4-Year

84%

graduated within four years

City:

Borough: 70% Comparison Group*: 85%

6-Year

92%

of students graduated within six years

City:

Borough: 75%

91%

Comparison Group*: 84%

At this school, how did students from different starting

points in 8th grade perform in high school?

Starting Point (8th grade level)		High School Outcomes			
		Graduated in 4 yrs		College ready	
		School	City	School	City
Level 3 or 4	•	N/A	98%	N/A	94%
Level 2	•	93%	89%	33%	47%
Level 1	•	67%	58%	4%	9%

Closing the Achievement Gap

How well did this school help different groups of students graduate in four years?

English Language Learners

Students with Special Needs

City's Lowest Performing Students



The citywide graduation rates are projected numbers, subject to correction by the New York State Education Department.

College and Career Readiness

57%

22%

City:

Borough: 33%

successfully completed approved college or career preparatory courses and assessments1

graduated college ready (met CUNY's standards for avoiding remedial classes)

Comparison Group*: 33%

City:

Borough: 46%

Comparison Group*: 52%

graduated from high school and enrolled in college or other postsecondary program

City:

Borough: 57%

within 6 months

Comparison Group*: 66%

Postsecondary options that students from this school pursued:

16% CUNY (City University of New York) - 4 yr

42% CUNY (City University of New York) - 2 yr

7% New York State Public

9% New York State Private

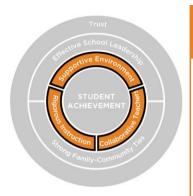
15% Out of State

2% Other

*Comparison Group is made up of students from other schools across the city who were the most similar to the students at this school, based on their incoming test scores, disability status, economic need, and over-age status. Comparing the school's result to the "comparison group" result provides insight on how well the school is helping its students in light of their starting points and the challenges that they face.

The section ratings are based on more information than what is included in this summary report. For more information, please see: http://schools.nyc.gov/Accountability

Brooklyn Academy for Excellence (99K999)



¹ Quality Review

Ratings from an experienced educator who visited and evaluated the school on January 1, 2015

Rigorous Instruction

Curriculum and instruction are designed to engage students, foster critical thinking skills, and are aligned to the Common Core.

Quality Review 1

How interesting and challenging is the curriculum?

How effective is the teaching and learning?

How well does the school assess what students are learning?

Survey²

84%

responded positively to questions about **Rigorous Instruction**

City: 86% Borough: 86%

Selected Questions

- 81% of students say that they learn a lot from feedback on their work (City: 84%)
- 87% of students know what their teacher wants them to learn in class (City: 91%)
- 71% of teachers say that students build on each other's ideas during class discussions (City: 81%)

Collaborative Teachers



Teachers participate in opportunities to develop, grow, and contribute to the continuous improvement of the school community.

Quality Review

How well do teachers work with each other?

Survey

89%

responded positively to questions about Collaborative Teachers

City: 87% Borough: 87%

Selected Questions

- 95% of teachers say that they work together to design instructional programs (City: 89%)
- 87% of teachers say that they have opportunities to work productively with colleagues in their school (City: 85%)
- 92% of teachers say that they feel responsible that all students learn (City: 87%)

² Survey Response Rates

Teachers: 98% Parents: 32% Students: 77%

KFY:



Supportive Environment

The school establishes a culture where students feel safe, challenged to grow, and supported to meet high expectations.

Quality Review

How clearly are high expectations communicated to students and staff?

Less Restrictive Environment

Movement of students with special needs to less restrictive environments

Survey

82%

responded positively to questions about Supportive Environment

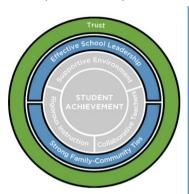
City: 83% Borough: 82%

Selected Questions

- 89% of students feel safe in the hallways, bathrooms, locker room, and cafeteria (City: 85%)
- 71% of students say that teachers notice when they are upset or having emotional difficulty (City: 72%)
- 80% of students say that this school supports students in navigating the post-secondary process (City: 82%)

The section ratings are based on more information than what is included in this summary report. For more information, please see: http://schools.nyc.gov/Accountability

Brooklyn Academy for Excellence (99K999)



Effective School Leadership

School leadership inspires the school community with a clear instructional vision and effectively distributes leadership to realize this vision.

Survey²

86%

responded positively to questions about Effective School Leadership

City: 82% Borough: 82%

Selected Questions

- 92% of teachers say that the principal communicates a clear vision for this school (City: 87%)
- 86% of teachers say that curriculum and instruction are well coordinated across different grade levels (City: 79%)
- 86% of parents feel that the principal works to create a sense of community in the school (City: 90%)

Additional Information

This report is intended to provide a useful summary of school information, but it does not cover everything.

To learn more, parents are encouraged to review additional resources, such as the School Directory, the School Quality Guide, the Quality Review, and the NYC School Survey, and to speak with members of the school community.

Strong Family-Community Ties



The school forms effective partnerships with families and outside organizations to improve the school.

Survey

73%

responded positively to questions about Strong Family-Community Ties

City: 77% Borough: 77%

Selected Questions

- 81% of parents say that school staff regularly communicate with them about how the staff can help their children learn (City: 88%)
- 87% of parents feel that teachers try to understand families' problems and concerns (City: 90%)
- 95% of teachers say that teachers at this school work closely with families to meet students' needs (City: 94%)

Trust



Relationships between administrators, educators, students, and families are based on trust and respect.

Survey

88%

responded positively to questions about Trust

City: 89% Borough: 89%

Selected Questions

- 89% of teachers say that they trust the principal (City: 84%)
- $97\%\,$ of teachers say that they trust each other (City: 87%)
- 83% of parents say that school staff work hard to build trusting relationships with them (City: 90%)
- 81% of students say that teachers treat them with respect (City: 84%)

KEY:

Poor

Teachers: 98%

Parents: 32%

Students: 77%

Good Fair

² Survey Response Rates

For more information on this document, see:

#http://schools.nyc.gov/NR/rdonlyres/D1516264-76CF-4B23-8DF8-D66D4A8BEA50/0/2015MSmaster3122015.pdf#

School Quality Guide: Quality Review: NYC School Survey: NYC School Directory: http://schools.nyc.gov/OA/SchoolReports/2014-15/School_Quality_Guide_2015_HS_K999.pdf

http://schools.nyc.gov/Accountability/tools/review/default.htm http://schools.nyc.gov/OA/SchoolReports//2014-15/Survey_2015_K999.pdf http://schools.nyc.gov/ChoicesEnrollment/High/Resources/default.htm